Radiological impact of phosphogypsum surface application in a no-till system in Southern Brazil

Nivea Maria Piccolomini Dias⁽¹⁾, Eduardo Fávero Caires⁽²⁾, Luiz Fernando Pires⁽¹⁾, Márcio Arruda Bacchi⁽³⁾ and Elisabete Aparecida de Nadai Fernandes⁽³⁾

(¹)Universidade Estadual de Ponta Grossa (UEPG), Laboratório de Física Aplicada a Solos e Ciências Ambientais, CEP 84030-900 Ponta Grossa, PR, Brazil. E-mail: diasnmp@gmail.com, lfpires@uepg.br (²)UEPG, Departamento de Ciência do Solo e Engenharia Agrícola. E-mail: efcaires@uepg.br (³)Universidade de São Paulo, Centro de Energia Nuclear na Agricultura, Laboratório de Radioisótopos, Caixa Postal 96, CEP 13400-970 Piracicaba, SP, Brazil. E-mail: mabacchi@cena.usp.br, lis@cena.usp.br

Abstract – The objective of this work was to determine the impact of phosphogypsum application on ²²⁶Ra and ²²⁸Ra activities in the soil and on their accumulation in soybean grains. A field experiment was carried out in Paraná state, Brazil, on a loamy Typic Hapludox, under no-till system, with increasing phosphogypsum rates: 4, 8, and 12 Mg ha⁻¹. Gamma-ray spectrometry was carried out using HPGe detectors with 45 and 10% relative efficiencies, for soybean grains and soil, respectively. No increment of ²²⁶Ra and ²²⁸Ra activities was observed due to the increase in phosphogypsum rates in the soil, and a small reduction was noticed in the grains. Average values found for ²²⁶Ra and ²²⁸Ra activities were 37 and 57 Bq kg⁻¹ in the soil and 1.44 and 3.19 Bq kg⁻¹ in soybean grains. The application of phosphogypsum for no-till soybean production is a safe practice regarding the risks of radiation damage to human health.

Index terms: Glycine max, gamma spectrometry, radioactivity, ²²⁶Ra, ²²⁸Ra.

Impacto radiológico da aplicação superficial de gesso agrícola em sistema de plantio direto no Sul do Brasil

Resumo – O objetivo deste trabalho foi determinar o impacto da aplicação superficial de gesso agrícola sobre as atividades de ²²⁶Ra e ²²⁸Ra no solo e sobre seu acúmulo nos grãos de soja. Foi realizado um experimento de campo no Estado do Paraná, Brasil, em um Latossolo Vermelho de textura média, sob sistema de plantio direto, com doses crescentes de gesso agrícola: 4, 8 e 12 Mg ha-¹. A espectrometria de raios gama foi realizada com uso de detectores de HPGe, com eficiência relativa de 45 e 10%, para os grãos de soja e para o solo, respectivamente. Nenhum incremento nas atividades de ²²⁶Ra e ²²⁸Ra foi verificado no solo em razão do aumento das doses de gesso agrícola, e uma pequena redução foi observada nos grãos. Os valores médios de atividade encontrados para o ²²⁶Ra e ²²⁸Ra foram 37 e 57 Bq kg⁻¹ no solo e 1,44 and 3,19 Bq kg⁻¹ nos grãos de soja. A aplicação de gesso agrícola na soja produzida em plantio direto é uma prática segura quanto aos riscos de exposição e danos da radiação para a saúde humana.

Termos para indexação: Glycine max, espectrometria gama, radioatividade, ²²⁶Ra, ²²⁸Ra.

Introduction

Phosphogypsum (PG) is a by-product of the phosphate fertilizer industry that contains mainly calcium sulfate (CaSO₄.2H₂O) and small concentrations of phosphorous and fluorine. The huge demand for phosphate fertilizer with high P content in agriculture has led to a global production of about 170 million megagrams of PG per year (Abril et al., 2008). Surface-applied PG followed by its leaching to acidic subsoils results in improvement of root growth and higher absorption of water and nutrients by plant roots as a result of the increase in calcium content, the formation of less toxic aluminum species (AlSO₄⁺) and

precipitation of Al³⁺ (Shainberg et al., 1989; Carvalho & Raij, 1997; Caires et al., 2003). Thus, PG has been largely used in agriculture in order to improve subsoil fertility.

No-till systems with diversified crop rotations have stood out as one of the most effective strategies to improve the sustainability of farming in tropical and subtropical regions, contributing to minimize soil and nutrient losses by erosion. No-till has shown a rapid increase in area in Brazil, currently taking up some 26 million hectares, and soybean is the most commonly cultivated crop. To control soil acidity in established no-till systems, lime is spread on the surface without incorporation. Because surface lime application in

general does not reduce soil acidity far beyond the point of placement (Ernani et al., 2004; Caires et al., 2005), the use of PG has been an effective practice to improve the chemical conditions in the subsoil under no-till farming (Caires et al., 1998, 2003).

Phosphogypsum has radionuclides from uranium (238 U) and thorium (232 Th) series in its composition, due to their occurrence in the phosphate rocks (Silva, 2001). Amongst such radionuclides, 226 Ra, from 238 U series, and 228 Ra, from 232 Th series, are the most important sources of radioactivity in PG (Rutherford et al., 1994). 226 Ra is characterized by long half-lifetime (T = 1,602 years), the emission of α particles and by low-energy gamma-rays. 228 Ra has the half-lifetime of 5.75 years and the emission of β particles. Both Ra elements have a biological behavior similar to Ca deposited in mammal bones (Choppin & Rydberg, 1980)

The presence of radionuclides has generated discussions on the impact of PG on human health (Ettenhuber & Lehmann, 1986), and its use in agriculture is restricted by certain countries. In the USA, the maximum limit of ²²⁶Ra in PG was set as 370 Bq kg⁻¹ (United States Environmental Protection Agency, 1998). In Brazil, Mazzilli et al. (2000) registered activities ranging from 10 to 1,200 Bq kg⁻¹ for radionuclides from ²³⁸U and ²³²Th series in the phosphate rocks used in the fertilizer industry. Also, ²²⁶Ra and ²²⁸Ra contents were measured in the Brazilian PG produced from different phosphate fertilizer industries; Saueia et al. (2005) obtained activities for ²²⁶Ra and ²²⁸Ra that varied from 24 to 700 Bg kg⁻¹ and 29 to 273 Bq kg⁻¹, respectively, and Santos et al. (2006) from 214 to 247 Bq kg⁻¹ for ²²⁶Ra and 350 to 811 Bq kg⁻¹, for ²²⁸Ra. Parreira et al. (2001) showed that ²²⁸Ac, ²⁰⁸Ti, ²¹²Bi (from ²³²Th series), ²¹⁴Pb and ²¹⁴Bi (from ²³⁸U series) and ⁴⁰K were transferred from the PG to the soil.

Despite the various studies found in the literature on the use of PG in agriculture (Hull & Burnett, 1996; Burnett & Elzerman, 2001; Beddow et al., 2006; Papastefanou et al., 2006; Abril et al., 2008, 2009), there are only few studies on the presence of radionuclides in PG produced in Brazil (Silva, 2001; Silva et al., 2001; Saueia et al., 2005; Santos et al., 2006; Jacomino et al., 2009). Moreover, there is very little information available on the addition of radionuclides through PG application in Brazilian agriculture (Parreira et al.,

2001; Dias et al., 2010), mainly in the regions where the no-till farming predominates, as the South of Brazil.

Considering that the use of PG might result in increased amounts of radionuclides in the soil-plant system, and a consequent threat to human health, studies that can provide data aiming at the regulation of PG use in agriculture are essential.

The objective of this work was to determine the impact of phosphogypsum (PG) application on ²²⁶Ra and ²²⁸Ra activities in the soil and on their accumulation in soybean grains.

Materials and Methods

The experiment was performed in Ponta Grossa, Paraná state, Brazil (25°05'58"S and 59°09'30"W), on a loamy Typic Hapludox. Topsoil (0–0.2 m) had the following characteristics: Ca²⁺, 16 mmol_c dm⁻³; P (Mehlich-1), 9.0 mg dm⁻³, total organic matter, 33 g dm⁻³; and 295, 240, and 465 g kg⁻¹ of clay, silt and sand, respectively. The clay fraction had 265.8 g kg⁻¹ of kaolinite (90.1%), 26.8 g kg⁻¹ of goethite (9.1%), and 2.4 g kg⁻¹ of hematite (0.8%). The experimental site had been used for grain cropping under no-till system for 15 years before the establishment of the experiment.

A randomized complete block design was used, with three replicates. Treatments were applied to plots of 50.4 m² (8.0×6.3 m), with four different rates of PG: 0, 4, 8, and 12 Mg ha⁻¹ on the soil surface. PG, coming from Cajati county (São Paulo state), had 235 g kg⁻¹ Ca, 153 g kg⁻¹ S, 3 g kg⁻¹ P, and 156 g kg⁻¹ water. ²²⁶Ra and ²²⁸Ra activity concentrations in PG were 47.5 and 43.3 Bq kg⁻¹, respectively.

Soybean (*Glycine max* L. Merril) was cultivated during the spring–summer season, and cereal crops during the autumn–winter season. Fertilizer rates varied with crops and years, according to soil test recommendations for the Paraná state. Nitrogen, P, and K were applied as urea, triple superphosphate, and potassium chloride, respectively. Plant residues were left on the soil surface following grain harvest. More details about the cropping history and fertilization are reported by Caires et al. (2005).

Soil samples were taken after soybean (cv. CD 214 RR) harvest in 2007. In order to obtain a composite sample, 12 soil cores at 0–0.2 m depth, and five soil cores at 0.2–0.4, 0.4–0.6, and 0.6–0.8 m depth were collected from each plot using a hand probe. Samples

were oven-dried at 60°C for 24 hours, manually ground and sieved (1 mm mesh). Then, they were placed in 150 mL cylindrical containers and sealed. Soybean was harvested from a 12 m² plot. Grains were washed with running freshwater dried at 60°C and sealed in 2 L Marinelli containers. After sealed all samples were stored for a 3-week minimum period, in order to ensure the radioactive equilibrium amongst ²²⁶Ra and its short-lived daughters (²¹⁴Pb and ²¹⁴Bi).

Determinations of radionuclides were carried out at the Radioisotopes Laboratory of the Centro de Energia Nuclear na Agricultura (Cena/USP), in Piracicaba, São Paulo state, Brazil. Two hyperpure-Ge detectors were used: Ortec model GEM10195 (for soil) and GEM45190 (for grains), with 10 and 45% relative efficiencies and 1.85 and 1.95 keV resolutions for the photopeak 1,332 keV of 60Co, both coupled to a Ortec 919E multichannel analyzer. Soil samples remained in the spectrometer for 12 hours, while soybean samples were measured for 24 hours, since they showed lower activity. Background radiation was evaluated in both detectors during 48 hours, using the same experimental setup and replacing samples by deionized water. For acquisition and spectral analysis, the programs Gamma Vision by Ortec and Quantu, developed in the Cena's Radioisotopes Laboratory, were employed.

The activity of ²²⁶Ra in the soil and grains was determined by averaging results from the 295 and 352 keV photopeaks of ²¹⁴Pb, and 609 keV photopeak of ²¹⁴Bi. ²²⁸Ra was determined from the gamma ray lines: 239 keV of ²¹²Pb; 338, 911, and 969 keV of ²²⁸Ac for soil; and 338, 911 and 969 keV of ²²⁸Ac for grains. ²¹²Pb was not used for grains due to the lack of radioactive equilibrium between ²²⁸Ra and ²²⁸Th. Count rates were transformed to activities by using the detection efficiency, calculated by an in-house software based on a semiempirical calibration approach adapted from the literature (Bacchi et al., 2000). The quality of results were checked by analysis of certified reference materials produced by the International Atomic Energy Agency, i.e. Soil 6, IAEA-326, IAEA-327 and IAEA-368. In grains, the minimum detectable activity for ²²⁶Ra was 0.36 Bq kg⁻¹ and for ²²⁸Ra it was 0.55 Bq kg⁻¹, while the minimum detectable activities in the soil were 6 Bq kg⁻¹ and 13 Bq kg-1 for 226Ra and 228Ra. The count rates obtained for soil samples were at least 20 times higher than the measured background for both ²²⁶Ra and

²²⁸Ra, while for grain samples the values found were, in average, 4 and 8-fold higher than the background, respectively for ²²⁶Ra and ²²⁸Ra.

The soil-plant transfer factor (TF) was calculated as: TF = A_{plant}/A_{soil} , in which A (Bq kg⁻¹) represents the activity concentrations in grains and in the soil (Papastefanou et al., 2006).

The potential radiological impact from soybean ingestion was assessed through the effective dose $(D_e, Sv\ y^{-1})$: $D_e = e(g)\ x\ A\ x\ T$, in which $e(g)\ (Sv\ Bq^{-1})$ represents the effective dose coefficient and $T\ (kg\ per\ year)$ is the soybean annual consumption rate (Papastefanou et al., 2006; Scheibel, 2006).

Data from soybean grain were evaluated by analysis of variance using a randomized complete block design in SAS software (SAS Institute, 1985). Data from soil were evaluated as a split plot design by analysis of variance using PG rates as main plots, and depths as subplots. The PG effects were compared by regression analyses, and the soil depths effects were compared by the Tukey test at 5% probability.

Results and Discussion

Activity concentrations of ²²⁶Ra and ²²⁸Ra in the soil were not significantly influenced by the interaction between PG rates and soil depth. Surface-applied PG did not significantly modified the concentrations of ²²⁶Ra and ²²⁸Ra in any of the four depths studied (Figure 1). Concentrations of ²²⁶Ra varied from 33.8 to 38.4 Bq kg⁻¹ (0-0.2 m), 32.4 to 37.9 Bq kg⁻¹ (0.2-0.4 m), 36.6 to 38.4 Bq kg⁻¹ (0.4–0.6 m), and 37.3 to 40.1 Bq kg⁻¹ (0.6–0.8 m); while ²²⁸Ra varied from 51.1 to 55.7 Bq kg⁻¹ (0–0.2 m), 53.7 to 56.0 Bq kg⁻¹ (0.2–0.4 m), 56.0 to 60.4 Bg kg^{-1} (0.4–0.6 m), and 59.4 to 63.5 Bg kg⁻¹ (0.6– 0.8 m). It should be noticed that ²²⁸Ra concentrations found in the soil were almost twice as much as ²²⁶Ra concentrations, which might be due to the soil parent material and to the use of fertilizers or other agricultural inputs. Phosphate rocks, for instance, might be from sedimentary or igneous origin, the former showing higher concentrations of ²³⁸U, while the latter shows higher concentrations of 232Th. In Brazil, 80% of the phosphate rock used in the industry for phosphoric acid production comes from igneous origin (Canut, 2006). Therefore, there are higher ²³²Th concentrations than ²³⁸U and, consequently, higher ²²⁸Ra concentrations than ²²⁶Ra. However, natural phosphates in the USA are from sedimentary origin (Albuquerque, 1996) and show higher ²³⁸U, thus higher ²²⁶Ra content.

Concentrations of ²²⁶Ra (average value 37 Bq kg⁻¹) and ²²⁸Ra (average value 57 Bq kg⁻¹) found in the soil, after PG addition (Figure 1), are within the range cited in the literature for Brazilian soils. Malanca et al. (1993) assessed the activity concentration of ²²⁶Ra, in 51 soils of Rio Grande do Norte state, and observed values between 10 and 138 Bq kg⁻¹. Jacomino et al. (2009) determined ²²⁶Ra and ²²⁸Ra in soils of Minas Gerais state, obtaining respectively 69 and 114 Bq kg⁻¹ for a clay soil, and lower than 20 and 34 Bq kg⁻¹ for a loam soil. Regarding the PG composition of the main industries producing phosphate

fertilizers in Brazil, concentrations varied from 22 to 1,251 Bq kg⁻¹ for ²²⁶Ra and from 29 to 280 Bq kg⁻¹ for ²²⁸Ra (Mazzilli et al., 2000; Silva et al., 2001; Saueia et al., 2005; Santos et al., 2006).

In soils of other countries, effects of PG addition on the activity of ²²⁶Ra were relatively similar to those observed in the present study. In agricultural areas in Greece, Papastefanou et al. (2006) found activity concentrations of ²²⁶Ra varying from 37 to 54 Bq kg⁻¹ without PG addition, and 50 to 479.0 Bq kg⁻¹ with PG addition to the soil. In Spain, concentrations of ²²⁶Ra in the soil (0–0.3 m) were 35.3 and 39.3 Bq kg⁻¹, respectively without and with PG application at 25 Mg ha⁻¹, which

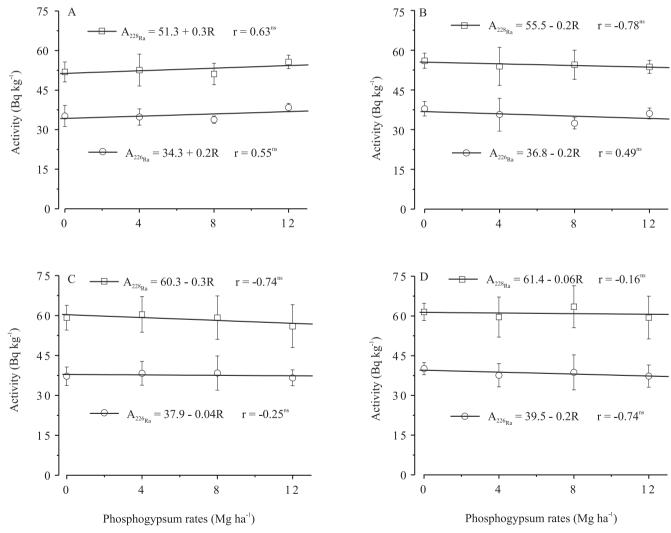


Figure 1. 226 Ra and 228 Ra activities at different soil depths, according to the applied phosphogypsum rates (R): A, 0–0.2 m; B, 0.2–0.4 m; C, 0.4–0.6; D, 0.6–0.8 m. ns Nonsignificant at 5% probability. Error bars represent standard deviation (n = 3).

means no significant difference in the activity with the use of PG (Abril et al., 2008).

Regardless the rates of PG applied, an increase in the concentrations of ²²⁶Ra and ²²⁸Ra was noticed along soil depth. Considering the average rates of PG, ²²⁶Ra and ²²⁸Ra were significantly lower at 0-0.2 m (35.6 and 52.8 Bg kg⁻¹) and 0.2–0.4 m (35.5 e 54.5 Bg kg⁻¹) than at 0.4-0.6 m (37.6 and 58.7 Bq kg-1) and 0.6-0.8 m (38.5 and 61 Bq kg⁻¹). Bacchi (1996) also observed an increase of ²²⁶Ra and ²²⁸Ra in deeper layers of Brazilian Oxisols. However, the opposite behavior was observed for temperate soils, in other countries (Bolca et al., 2007; Abril et al., 2008). In Turkey, Bolca et al. (2007) found concentrations of radionuclides positively correlated to the soil organic matter content (r = 0.93), with higher concentrations in the soil superficial layers. In Spain, Abril et al. (2008) observed a decrease in ²²⁶Ra concentration, with increasing soil depth up to 0.9 m, for both control samples and for those that received PG at 25 Mg ha⁻¹.

In order to explain the radionuclide variations along soil depth, Belivermis et al. (2010) found strong positive correlations between natural radionuclide levels and clay or silt content, whereas strong negative correlations for sand were observed. In the present study, increases were observed in the clay amount along soil depths, from 340 (0–0.2 m) to 400 g kg⁻¹ (0.6–0.8 m), decreases in sand content, from 506 (0–0.2 m) to 443 g kg⁻¹ (0.6–0.8 m). One possible explanation for these results is the existence of correlation between the ²²⁶Ra and ²²⁸Ra amounts and clay and sand contents along soil depth (Figure 2).

Strong positive correlations between the ²²⁶Ra and ²²⁸Ra amount and clay content along soil depth were also found in the present study. However, a strong negative correlation between these two radionuclides and sand content was observed. Some authors have described that the natural radioactivity shows increases when particle size decreases and surface area increases. Regarding the grain size, radionuclides are adsorbed onto clay surfaces or fixed within the lattice structure (VandenBygaart & Protz, 1995; VandenBygaart et al., 1999; Navas et al., 2002; Belivermis et al., 2010).

A reduction in the transfer factors (TF) for ²²⁶Ra and ²²⁸Ra was noticed for increasing rates of PG (Figure 3). In fact, concentrations of ²²⁶Ra and ²²⁸Ra have not changed in the soil, while concentrations in grains decreased with the increasing PG rates applied. Results

of ²²⁶Ra and ²²⁸Ra in soybean grains were, respectively, 14.3 and 8.5% lower for the treatment with PG at 12 Mg ha⁻¹ than for the control treatment without PG. The TFs obtained in the present study were of the same order of magnitude as those found for rice grains produced in Greece, in areas with PG (TF = 0.011) and without PG (TF = 0.016) (Papastefanou et al., 2006). The decrease in the concentrations of ²²⁶Ra and ²²⁸Ra in soybean grains, and consequent reduction of TFs,

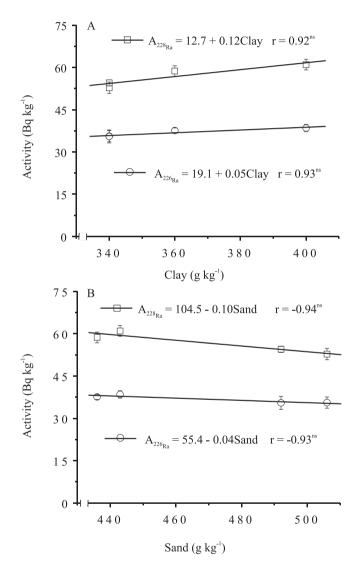


Figure 2. Correlation between clay amount and 226 Ra and 228 Ra activities along soil depths (0–0.8 m) (A), and between sand amount and 226 Ra and 228 Ra activities along soil depths (0–0.8 m) (B). Each experimental value represents the activity means for the four phosphogypsum rates applied to the soil (0–12 Mg ha⁻¹). 18 Nonsignificant at 5% probability. Error bars represent standard deviation (n = 4).

caused by PG application, might be due to increases in Ca⁺² content and to the low solubility of RaSO₄ in the soil (Papastefanou et al., 2006; Bolca et al., 2007). Increases in Ca⁺² concentration in the soil may result in lower Ra transfer from soil to plants due to the chemical similarity between Ca and Ra, both competing for absorption sites in plants (Bolca et al., 2007).

For soybean produced in other Brazilian regions, Venturini & Sordi (1999) found activity concentrations lower than 0.43 Bq kg⁻¹ for ²²⁶Ra, and lower than 0.57 Bq kg⁻¹ for ²²⁸Ra, which represents much lower values than those obtained in the present study (Figure 3). Regarding soybean flour, Scheibel

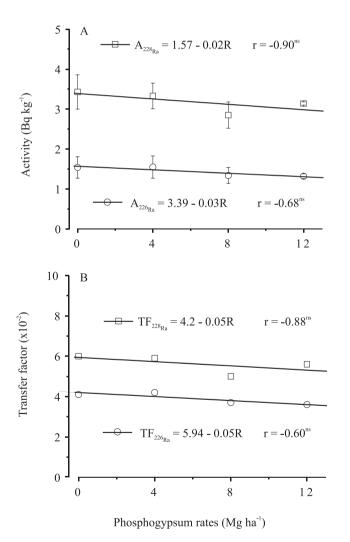


Figure 3. 226 Ra and 228 Ra activities in soybean grains (A), and soil-plant transfer factor (B) considering the different rates of phosphogypsum. ns Nonsignificant at 5% probability. Error bars represent standard deviation (n = 3).

(2006) calculated an average value of 3.5 Bq kg⁻¹ for ²²⁸Ra, similar to those presented here.

Considering an average annual consumption of 1 kg of soybean per person, the values obtained for ingested activity were compared to the reference values published by United Nations Scientific Committee on the Effects of Atomic Radiation (2000) for water and food (Table 1). The ingestion rate of ²²⁶Ra varied according to PG rates, from 1.44±0.12 to 3.9±0.3 mBq per day. Regarding ²²⁸Ra, it varied from 3.19±0.26 to 8.7±0.7 mBq per day (Figure 4 A, B). The ingestion of ²²⁶Ra would be approximately 19% (babies), 10% (children), and 7% (adults) of typical reference values for water and food ingestion. The ingestion of ²²⁸Ra would be approximately 58, 28, and 19% of the reference values.

Considering the effective dose coefficient for ²²⁶Ra and ²²⁸Ra from Table 1, the annual effective dose (D_e) was estimated for humam babies, children and adults (Figure 4 C, D). For 226Ra the values were 1.38±0.12 uSv per vear (babies), 1.15±0.10 uSv per year (children), and 0.40±0.03 μSv per year (adults), while for ²²⁸Ra the values were significantly higher, i.e. 18.2±1.5 μSv per year (babies), 12.4±1.0 μSv per year (children), and 2.2±0.2 µSv per year (adults). Values of D_e found in the present study were 5.4 (babies), 10.4 (children), and 15.8 (adults) times lower than the ²²⁶Ra reference values, and 1.7 (babies), 3.2 (children), and 5.0 (adults) times lower for ²²⁸Ra (Table 1). In soybean flour produced in Paraná state, Scheibel (2006) found D_e values of 1.64 μSv per year (babies), 1.12 μSv per year (children), and 0.20 µSv per year (adults) for ²²⁸Ra, considering a 0.082 kg annual consumption of sovbean flour.

Table 1. Reference values (United Nations Scientific Committee on the Effects of Atomic Radiation, 2000) for ingested activity (A, mBq per day), effective dose coefficient [e(g), μSv Bq⁻¹] and annual effective dose (De, μSv per year) of ²²⁶Ra and ²²⁸Ra for babies (1–2 years old), children (7–12 years old) and adults (over 17 years old).

Values		²²⁶ Ra			²²⁸ Ra	
	A	e(g)	D _e	A	e(g)	D _e
Baby	21	0.96	7.5	15	5.70	31.0
Child	41	0.80	12.0	27	3.90	40.0
Adult	60	0.28	6.3	41	0.69	11.0

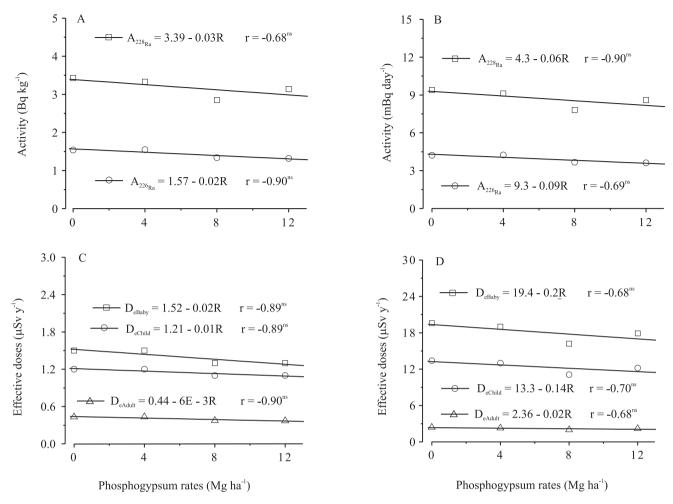


Figure 4. Ingested activity of ²²⁶Ra and ²²⁸Ra according to phosphogypsum rates applied to the soil: A, ingested activity per year; B, ingested activity per day; C, ingestion effective dose of ²²⁶Ra for babies, children and adults; D, ingestion effective dose of ²²⁸Ra for babies, children and adults. ^{ns}Nonsignificant at 5% probability.

Conclusions

- 1. Surface application of phosphogypsum up to 12 Mg ha⁻¹ in an Oxisol under no-till system does not increase the concentrations of ²²⁶Ra and ²²⁸Ra in soil.
- 2. The concentrations of both radionuclides are higher in the subsoil layers compared to the topsoil.
- 3. Increasing phosphogypsum rates result in lower soil-plant transfer factor for ²²⁶Ra and ²²⁸Ra.
- 4. Surface application of phosphogypsum for soybean production under no-till system is a safe practice regarding possible radiological damage to human health, considering the conditions of this study.

Acknowledgments

To Conselho Nacional de Desenvolvimento Científico e Tecnológico, for grants; and to Fundação Araucária/Fundo Paraná/SETI/Governo do Paraná, for financial support.

References

ABRIL, J.M.; GARCÍA-TENORIO, R.; ENAMORADO, S.M.; HURTADO, M.D.; ANDREU, L.; DELGADO, A. The cumulative effect of three decades of phosphogypsum amendments in reclaimed marsh soils from SW Spain: ²²⁶Ra, ²³⁸U and Cd contents in soils and tomato fruit. **Science of the Total Environment**, v.403, p.80-88, 2008.

- ABRIL, J.M.; GARCÍA-TENORIO, R.; PERIÁÑEZ, R.; ENAMORADO, S.M.; ANDREU, L.; DELGADO, A. Occupational dosimetric assessment (inhalation pathway) from the application of phosphogypsum in agriculture in South West Spain. **Journal of Environmental Radioactivity**, v.100, p.29-34, 2009.
- ALBUQUERQUE, G. de A.S.C. de. A produção de fosfato no **Brasil**: uma apreciação histórica das condicionantes envolvidas. Rio de Janeiro: Centro de Tecnologia Mineral, 1996, 129p. (Séries Estudos e Documentos, 31).
- BACCHI, M.A. Quantificação de terra em carregamentos de cana-de-açúcar pela determinação de radionuclídeos de ocorrência natural. 1996. 130p. Tese (Doutorado) Universidade de São Paulo, Piracicaba.
- BACCHI, M.A.; FERNANDES, E.A.N.; FRANÇA, E.J. de. A semiempirical approach for the determination of HPGe detector photopeak efficiency aiming at k₀-INAA. **Journal of Radioanalytical and Nuclear Chemistry**, v.245, p.209-215, 2000.
- BEDDOW, H.; BLACK, S.; READ, D. Naturally occurring radioactive material (NORM) from a former phosphoric acid processing plant. **Journal of Environmental Radioactivity**, v.86, p.289-312, 2006.
- BELIVERMIS, M.; KILIÇ, Ö.; ÇOTUK, Y.; TOPCUOʻGLU, S. The effects of physicochemical properties on gamma emitting natural radionuclide levels in the soil profile of Istanbul. **Environmental Monitoring and Assessment**, v.163, p.15-26, 2010.
- BOLCA, M.; SAÇ, M.M.; ÇOKUYSAL, B.; KARALI, T.; EKDAL, E. Radioactivity in soils and various foodstuffs from the Geiz River Basin of Turkey. **Radiation Measurements**, v.42, p.263-270, 2007.
- BURNETT, W.C.; ELZERMAN, A.W. Nuclide migration and the environmental radiochemistry of Florida phosphogypsum. **Journal of Environmental Radioactivity**, v.54, p.27-51, 2001.
- CAIRES, E.F.; ALLEONI, L.R.F.; CAMBRI, M.A.; BARTH, G. Surface application of lime for crop grain production under a no-till system. **Agronomy Journal**, v.97, p.791-798, 2005.
- CAIRES, E.F.; BLUM, J.; BARTH, G.; GARBUIO, F.J.; KUSMAN, M.T. Alterações químicas do solo e resposta da soja ao calcário e gesso aplicados na implantação do sistema plantio direto. **Revista Brasileira de Ciência do Solo**, v.27, p.275-286, 2003.
- CAIRES, E.F.; CHUEIRI, W.A.; MADRUGA, E.F.; FIGUEIREDO, A. Alterações de características químicas do solo e resposta da soja ao calcário e gesso aplicados na superfície em sistema de cultivo sem preparo do solo. **Revista Brasileira de Ciência do Solo**, v.22, p.27-34, 1998.
- CANUT, M. Estudo da viabilidade da substituição do gesso pelo rejeito fosfogesso em material de construção. 2006. 110p. Dissertação (Mestrado) Universidade Federal de Minas Gerais, Belo Horizonte.
- CARVALHO, M.C.S.; RAIJ, B. VAN. Calcium sulphate, phosphogypsum and calcium carbonate in the amelioration of acid subsoils for root growth. **Plant and Soil**, v.192, p.37-48, 1997.
- CHOPPIN, G.R.; RYDBERG, J. Nuclear chemistry: theory and application. New York: Pergamon Press, 1980. 667p.

- DIAS, N.M.P.; CAIRES, E.F.; PIRES, L.F.; BACCHI, M.A.; FERNANDES, E.A.N. Radiological impact of phosphogypsum application in agriculture. **AIP Conference Proceedings**, v.1265, p.447-448, 2010.
- ERNANI, P.R.; RIBEIRO, M.F.S.; BAYER, C. Chemical modifications caused by liming below the limed layer in a predominantly variable charge acid soil. **Communications in Soil Science and Plant Analysis**, v.35, p.889-901, 2004.
- ETTENHUBER, E.; LEHMANN, R. The collective dose equivalent due to the naturally occurring radionuclides in building materials in the German Democratic Republic. Part 1: external exposure. **Health Physics**, v.50, p.49-56, 1986.
- HULL, C.D.; BURNETT, W.C. Radiochemistry of Florida phosphogypsum. **Journal of Environmental Radioactivity**, v.32, p.213-238, 1996.
- JACOMINO, V.M.F.; OLIVEIRA, K.A.P. de; TADDEI, M.H.T.; SIQUEIRA, M.C.; CARNEIRO, M.E.D.P.; NASCIMENTO, M.R.L.; SILVA, D.F.; MELLO, J.W.V. Radionuclides and heavy metal contents in phosphogypsum samples in comparison to Cerrado soils. **Revista Brasileira de Ciência do Solo**, v.33, p.1481-1488, 2009.
- MALANCA, A.; PESSINA, V.; DALLARA, G. Assessment of the natural radioactivity in the Brazilian state of Rio Grande do Norte. **Health Physics**, v.65, p.298-302, 1993.
- MAZZILLI, B.; PALMIRO, V.; SAUEIA, C.; NISTI, M.B. Radiochemical characterization of Brazilian phosphogypsum. **Journal of Environmental Radioactivity**, v.49, p.113-122, 2000.
- NAVAS, A.; SOTOB, J.; MACHÍN, J. ²³⁸U, ²²⁶Ra, ²¹⁰Pb, ²³²Th and ⁴⁰K activities in soil profiles of the Flysch sector (Central Spanish Pyrenees). **Applied Radiation and Isotopes**, v.57, p.579-589, 2002.
- PAPASTEFANOU, C.; STOULOS, S.; IOANNIDOU, A.; MANOLOPOULOU, M. The application of phosphogypsum in agriculture and the radiological impact. **Journal of Environmental Radioactivity**, v.89, p.188-198, 2006.
- PARREIRA, P.S.; APPOLONI, C.R.; NASCIMENTO FILHO, V.F. Qualitative evaluation of the soil radioactivity enhancement due to the use of phosphogypsum. **Journal of Nuclear Agriculture and Biology**, v.30, p.1-11, 2001.
- RUTHERFORD, P.M.; DUDAS, M.J.; SAMEK, R.A. Environmental impacts of phosphogypsum. The Science of the Total Environment, v.149, p.1-38, 1994.
- SANTOS, A.J.G.; MAZZILLI, B.P.; FÁVARO, D.I.T.; SILVA, P.S.C. Partitioning of radionuclides and trace elements in phosphogypsum and its source materials based on sequential extraction methods. **Journal of Environmental Radioactivity**, v.87, p.52-61, 2006.
- SAUEIA, C.H.; MAZZILLI, B.P.; FÁVARO, D.I.T. Natural radioactivity in phosphogypsum and phosphate fertilizers in Brazil. **Journal of Radioanalytical and Nuclear Chemistry**, v.264, p.445-448, 2005.
- SCHEIBEL, V. Determinação das doses efetivas por ingestão de farinhas de cereais através da espectrometria de raios gama. 2006. 131p. Tese (Doutorado) Universidade Estadual de Londrina, Londrina.

SHAINBERG, I.; SUMNER, M.E.; MILLER, W.P.; FARINA, M.P.W.; PAVAN, M.A.; FEY, M.V. Use of gypsum on soils: a review. **Advances in Soil Sciences**, v.9, p.1-111, 1989.

SILVA, N.C. da. Radionuclídeos naturais e elementos tóxicos em pilhas de fosfogesso no Brasil: caracterização e lixiviação. 2001. 119p. Tese (Doutorado) - Universidade de São Paulo, Piracicaba.

SILVA, N.C. da; FERNANDES, E.A.N.; CIPRIANI, M.; TADDEI, M.H.T. The natural radioactivity of Brazilian phosphogypsum. **Journal of Radioanalytical and Nuclear Chemistry**, v.249, p.251-255, 2001.

SAS INSTITUTE. **SAS/STA guide for personal computers**. Cary: SAS Institute, 1985. 378p.

UNITED NATIONS SCIENTIFIC COMMITTEE ON THE EFECTS OF ATOMIC RADIATION. Sources and effects of

ionizing radiation. Volume I. Sources. New York: UNSCEAR, 2000.

UNITED STATES ENVIRONMENTAL PROTECTION AGENCY. **Code of Federal Regulations**: 40CFR61.202 and 40CFR61.204: title 40: protection of environment. [S.l.]: EPA, 1998.

VANDENBYGAART, A.J.; PROTZ, R. Gamma radioactivity on chronosequence, Pinery Provincial Park, Ontario. Canadian Journal of Soil Science, v.75, p.73-84, 1995.

VANDENBYGAART, A.J.; PROTZ, R.; MCCABE, D.C. Distribution of natural radionuclides and Cs-137 in soils of southwestern Ontario. **Canadian Journal of Soil Science**, v.79, 161-171, 1999.

VENTURINI, L.; SORDI, G.A.A. Radioactivity in and committed effective dose from some Brazilian foodstuffs. **Health Physics**, v.76, p.311-313, 1999.

Received on October 12, 2010 and accepted on November 29, 2010